

Time on Teaching Activities

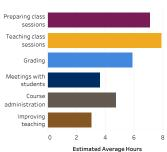
California State University, Chico



Disciplinary Area	Racial/Ethnic Identity	Employment Status	Sexual Orientation	Format MY	Administration Year
All	All	All		All	2022
Gender Identity All	Adjunct Status	Academic Rank All	Course Division	General Education Course	

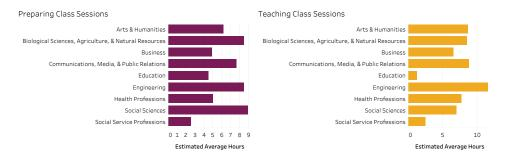
Looking Within Faculty Experiences

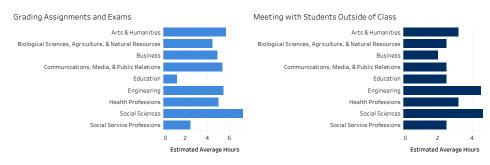
	0	1-4	5-8	9-12	13-16	17-20	More than 20 hours	
Course administration	2.4% 2	57.1% 48	28.6% 24	9.5% 8		2.4% 2		F
Grading	3.6% 3	40.5% 34	34.5% 29	14.3% 12	4.8% 4	2.4% 2		
Improving teaching	15.5% 13	71.4% 60	7.1% 6	4.8% 4			1.2% 1	
Meetings with students	4.8% 4	70.2% 59	21.4% 18	2.4% 2		1.2% 1		
Preparing class sessions	2.4% 2	36.9% 31	28.6% 24	17.9% 15	7.1% 6	4.8% 4	2.4% 2	
Teaching class sessions	4.8% 4	21.4% 18	33.3% 28	22.6% 19	11.9% 10	6.0% 5		

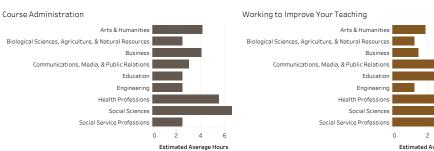


Looking Between Faculty Experiences











4